

Glazing Robot

Max Load 880 lbs

Vertical Working Height **10'5'' 12'3''** With Optional Boom Extension

Max Overhead Height **12'0'' 14'1''** With Optional Boom Extension



MAVLift.com

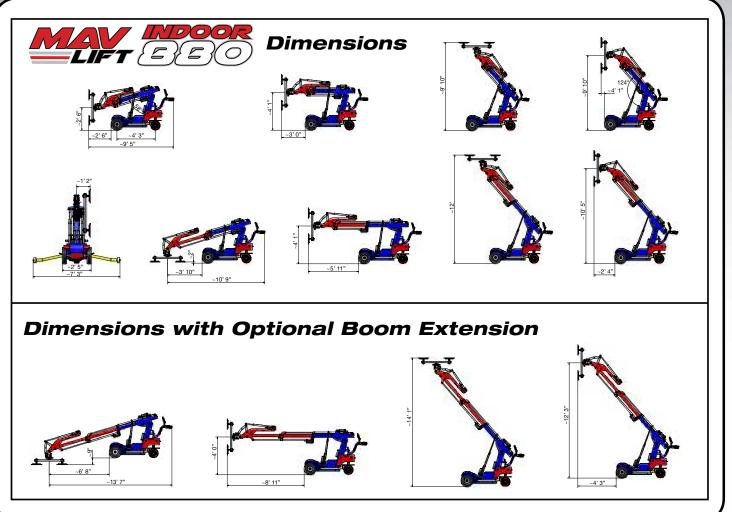


When your project requires a slightly larger unit, the MAVLift 880 is ready for service. Offering the MAVLift's signature Synchronous Controls that keep the suction unit at a constant inclination angle automatically, the MAVLift 880 preforms with precision while lifting up to 880 lbs on a compact chassis measuring less than 3 feet across.

Add the optional boom extension and you now have a precision robot that can install glass at heights of almost 14 feet overhead.

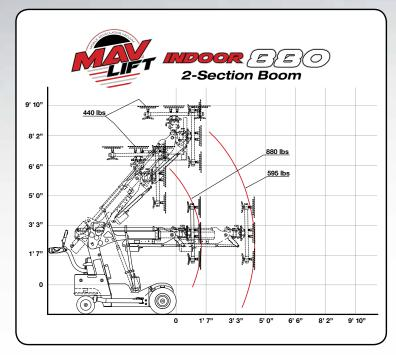
With a variety of optional features and accessories, customize your MAVLift 880 into a smart lifting robot that works for you!


<u>Dimensions</u>





Rated Load Chart







Technical Data

Max Load Capacity	880 lbs
Machine Weight (Without Counterweights)	1264 lbs
Machine Weight (With removable Counterweights installed)	1852 lbs
Jib Angle	125°
Maximum Permitted Slope	10°
Powered Lateral Sideshift	4"
Power Requirements	Battery: 110v/240v Charger Pump: 12v DC
Vacuum System	2 Vacuum Pumps 4 Cups

Standard Features

- Lifting Unit electrically turns in all directions and telescopes to the front
- Advanced Articulated Joint- Allows for additional electric articulation of suction unit -swivel from the horizontal plane to overhead
- Synchronous Controls- automatically keeps a constant inclination angle of vacuum unit
- Adjustable Suction Frame
- Wired Remote Control
- Suitable for Overhead Lifting
- 4" Lateral Sideshift (left and right)
- 180° Suction Unit Rotation (manual left and right)
- 90° Slew of Vacuum Unit (left and right)
- Dual Vacuum Circuit with two pumps and two Vacuum Reserve Tanks
- Robotic Arm powered by electric actuators for precision control
- Operates on two 12v DC Rechargeable Batteries or while plugged into standard outlet

Safety Features

AVLift.com

- Overload Switch
- Stop Switch
- Vacuum Lost/Overloading Indicator



Accessories

- Load Forks Utilize your MAVLift for material handling
- Hook Adapter Remove the cup system and add a lifting hook to your MAVLift
- Forklift Platform Utilize your MAVLift as an extension of your forklift
- LED Light LED with magnetic socket powered by the MAVLift's battery pack
- Loading Ramp 8' x 3' load ramps for easy loading into a transport vehicle or trailer (2200 lbs max capacity)
- Weather Cover for MAVLift Indoor 880

Optional Features

- Electrical Rotation +/- 45° In addition the unit can manually rotated 360° and fixable in four position- must be combined with Advanced Articulated Joint
- Electrical Slewing +/- 90° Electrically powered slewing of suction frame- not combinable with electrical rotation- must be combined with Advanced Articulated Joint
- Electrical Additional Boom Extension- Adds 3' of electrically actuated Boom- must be combined with Advanced Articulated Joint
- Manual Boom Extension- Adds 3' of additional boom that is manually actuated with 5 pin positions- must be combined with Advanced Articulated Joint

Product specifications are subject to change without notice. No specific training or license is required to operate the MAVLift in most areas, but operators are responsible for knowing and meeting all safety requirements and regulations. Not responsible for content errors.